

ABOUT

SQN Asset Finance Income Fund is the only diversified equipment leasing and asset finance investment company traded on the London Stock Exchange.

The Fund's objective is to provide its Shareholders with regular, sustainable dividends and to generate capital appreciation through investment, directly or indirectly, in business-essential, revenue-producing (or cost-saving) equipment and other physical assets.

August Investment Highlights

In August, the Company made four additional advances on existing transactions within the Ordinary share class at an average rate of over 9.5% p.a.

Within the C Shares, the Company made two follow-on investments of \$0.9 million in the senior portion of a diversified portfolio of US dollar manufacturing and industrial leases.

The Company continues to pay a dividend of 0.6042 pence per Ordinary Share and per C share; reflecting an annualised dividend of 7.25 pence for each share

FUND INFORMATION

Share price

Ordinary Shares 83.60p C Shares 85.50p

NAV per share¹

Ordinary Shares 94.55p C Shares 98.04p

Gearing None

Management Fee 1.0% up to £300m / 0.9%

over £300m to £500m / 0.8% over £500m

Charges

Ongoing charge figure² 1.21%

¹ This figure is quoted before deducting the dividend for the period to 31 July 2019, which will be paid on 27 September 2019.

TARGETED ASSETS

- Business essential assets
- Revenue producing (or cost saving)
- High in-place value
- Relatively long economic life
- Active secondary markets
- Multiple industry applications
- Multiple levels of security

AVOIDED ASSETS

- Low margin / high volume assets
- Assets with limited secondary markets
- Assets tied to cyclical markets
- Assets subject to technological obsolescence
- Highly regulated assets
- Leveraged tax leases ×

KEY INFORMATION

- Closed-ended Investment Company
- Domicile: Guernsey
- Launch Date: 14 July 2014
- Main Market of London Stock Exchange
- FTSE Small Cap Index constituent

	Ordinary Share	C Share (2016)
ISIN	GG00BN56JF17	GG00BFXYHJ13
Ticker	SQN	SQNX

Targeted annual dividend

7.25%



Frequency: Monthly

Targeted annual return

8-10%

This is a target only, not a forecast, based on a number of assumptions which may not materialise. There can be no guarantee that this target can be met and this should be taken as an indication of the Company's expected or

² The ongoing charge figure includes direct costs to the fund, annualised, against its average net asset value.

Information is unaudited and reflects positions on a combined basis of the Ordinary and 2016 C Shares.

£416.6m

Market capitalisation

£473.1

Net asset value

>9.5%

Weighted average portfolio yield

94 months

Weighted average remaining term

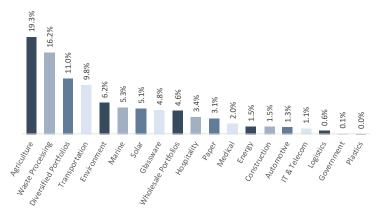
£8.6m

Average investment size

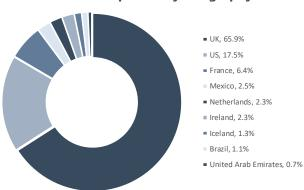
	Ten Largest Group Exposures	Total Exposure*	% of NAV	Industry
1	Anaerobic Digestion Plant	£37,384,132	7.90%	Waste Processing
2	Vessels and Helicopters	£35,204,685	7.44%	Transportation
3	Portfolio Interest	£33,279,459	7.03%	Diversified Portfolios
4	Anaerobic Digestion Plant	£30,582,769	6.46%	Waste Processing
5	Anaerobic Digestion Plant	£25,266,335	5.34%	Agriculture
6	Solar Manufacturing	£23,986,020	5.07%	Solar
7	Manufacturing	£22,859,550	4.83%	Glassware
8	Combined Heat and Power Centres	£22,592,866	4.78%	Agriculture
9	Anaerobic Digestion Plant	£20,437,263	4.32%	Agriculture
10	Marine Equipment	£20,411,423	4.31%	Marine
		£272,004,501	57.50%	

^{*}Total Exposure is calculated as the present balance outstanding plus investment receivables less any impairment/expected credit loss provision.

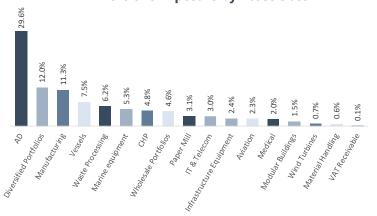
Portfolio Exposure by Industry



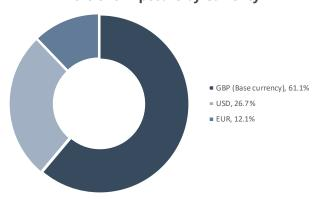
Portfolio Exposure by Geography



Portfolio Exposure by Asset Class



Portfolio Exposure by Currency*



*The Company seeks to hedge the principal of investments denominated in non-Sterling currencies.

For more information, please contact the issuer.

Manager | SQN Capital Management, LLC

Melita House, 124 Bridge Road, Chertsey, Surrey KT16 8LA | +44 (0)1932 575 888 Neil Roberts | nroberts@sqncapital.com, Jeremiah Silkowski | jsilkowski@sqncapital.com

Company Broker | Winterflood Investment Trusts | +44 (0)20 3100 0000

This document is not intended to be an investment advertisement or sales instrument; it constitutes neither an offer nor an attempt to solicit offers for the securities described herein. This document was prepared using the financial information available to SQN as at the date of this document. This

