

## **ABOUT**

**SQN Asset Finance Income Fund** is the only diversified equipment leasing and asset finance investment company traded on the London Stock Exchange.

The Fund's objective is to provide its Shareholders with regular, sustainable dividends and to generate capital appreciation through investment, directly or indirectly, in business-essential, revenue-producing (or cost-saving) equipment and other physical assets.

#### **March Investment Highlights**

In March, the Company made three additional advances on existing transactions within the Ordinary Share class at rates over 9.5%.

Within the C Shares, the Company made a new investment of £7.7 million in an insurance company at a rate of 10% p.a. The Company also made a follow-on investment of \$2.0 million in the senior portion of a diversified portfolio of US dollar manufacturing and industrial leases.

The Company continues to pay a dividend of 0.6042 pence per Ordinary Share and per C share; reflecting an annualised dividend of 7.25 pence for each share class.

### **FUND INFORMATION**

**Share price** 

Ordinary Shares 93.40p C Shares 92.50p

NAV per share<sup>1</sup>

Ordinary Shares 96.81p C Shares 98.00p

**Gearing** None

Management Fee 1.0% up to £300m / 0.9%

over £300m to £500m /

0.8% over £500m

**Charges** 

Ongoing charge figure<sup>2</sup> 1.11%

 $^{\rm 1}$  This figure is quoted before deducting the dividend for the period to 28 February 2019, which will be paid on 26 April 2019.

## **TARGETED ASSETS**

- Business essential assets
- ✓ Revenue producing (or cost saving)
- ✓ High in-place value
- ✓ Relatively long economic life
- ✓ Active secondary markets
- Multiple industry applications
- ✓ Multiple levels of security

## **AVOIDED ASSETS**

- ★ Low margin / high volume assets
- Assets with limited secondary markets
- Assets tied to cyclical markets
- Assets subject to technological obsolescence
- ★ Highly regulated assets
- Leveraged tax leases

## **KEY INFORMATION**

- Closed-ended Investment Company
- Domicile: Guernsey
- Launch Date: 14 July 2014
- Main Market of London Stock Exchange
- FTSE Small Cap Index constituent

	Ordinary Share	C Share (2016)
ISIN	GG00BN56JF17	GG00BFXYHJ13
Ticker	SQN	SQNX

## **Targeted annual dividend**

7.25%



Frequency: Monthly

### Targeted annual return

8-10%

This is a target only, not a forecast, based on a number of assumptions which may not materialise. There can be no guarantee that this target can be met and this should be taken as an indication of the Company's expected or actual

 $<sup>^{2}</sup>$  The ongoing charge figure includes direct costs to the fund, annualised, against its average net asset value.

Information is unaudited and reflects positions on a combined basis of the Ordinary and 2016 C Shares.

£461.3m

Market capitalisation

£481.1

Net asset value

>9.4%

Weighted average portfolio yield

81 months

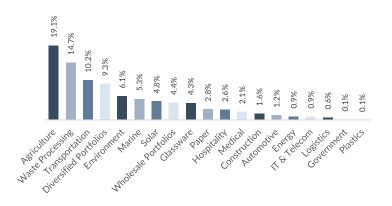
Weighted average remaining term

£8.4m

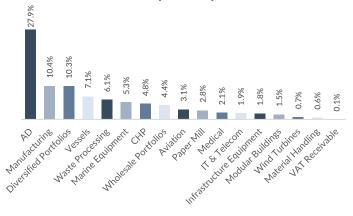
Average investment size

	Ten largest group exposures	Principal balance outstanding (£)	% of NAV	Industry
1	Vessels and helicopters	£37,836,110	7.87%	Transportation
2	Anaerobic digestion plant	£35,463,648	7.37%	Waste Processing
3	Portfolio interest	£31,118,970	6.47%	<b>Diversified Portfolios</b>
4	Anaerobic digestion plant	£27,900,164	5.80%	Waste Processing
5	Combined heat and power centres	£23,246,872	4.83%	Agriculture
6	Solar manufacturing	£23,017,103	4.78%	Solar
7	Anaerobic digestion plant	£23,007,782	4.78%	Waste Processing
8	Anaerobic digestion plant	£21,095,927	4.39%	Agriculture
9	Manufacturing	£20,873,084	4.34%	Glassware
10	Marine equipment	£20,595,878	4.28%	Marine*
	Total	£264,155,539	54.91%	

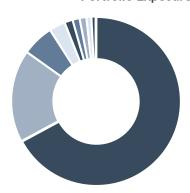
# Portfolio Exposure by Industry



#### Portfolio Exposure by Asset Class

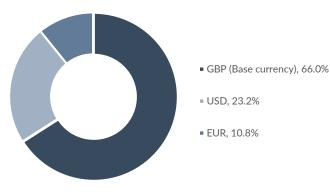


# Portfolio Exposure by Geography



- UK, 67.1%
- US, 17.7%
- France, 6.1%
- Ireland, 3.1%
- Netherlands, 1.6%
- Mexico, 1.4%
- Iceland, 1.3%
- Brazil, 0.9%
- United Arab Emirates, 0.8%

#### Portfolio Exposure by Currency\*



\*The Company seeks to hedge the principal of investments denominated in non-Sterling currencies.

For more information, please contact the issuer.

Manager | SQN Capital Management, LLC

Melita House, 124 Bridge Road, Chertsey, Surrey KT16 8LA | +44 (0)1932 575 888 Neil Roberts | nroberts@sqncapital.com, Jeremiah Silkowski | jsilkowski@sqncapital.com

Company Broker | Winterflood Investment Trusts | +44 (0)20 3100 0000

This document is not intended to be an investment advertisement or sales instrument; it constitutes neither an offer nor an attempt to solicit offers for the securities described herein. This document was prepared using the financial information available to SQN as at the date of this document. This information is believed to be accurate but has not been audited by a third party.

